M Int. J. Food Ferment. Technol., **10**(2): 35-58, December 2020 ©2020 New Delhi Publishers. All rights reserved **DOI:** 10.30954/2277-9396.02.2020.2

# **REVIEW PAPER**

# Value addition to Fruit and Vegetable Processing Waste-An Appraisal

V.K. Joshi

Department of Food Science and Technology, Dr Y.S. Parmar Universisty of Horticulture and Forestry Nauni, Solan, India

\*Corresponding author: vkjoshipht@rediffmail.com

 Paper No.: 244
 Received: 11-10-2020
 Revised: 29-11-2020
 Accepted: 10-12-2020

## ABSTRACT

The processing of fruits results in generation of high amounts of waste materials such as peels, seeds, stones, pomace, rags, kernels and oilseed meals A disposal of these materials in the environment usually represents a problem that is further aggravated by legal restrictions. But, significant quantities of fruit peels (20- 30% for banana and 30 -50% for mango) are discarded as waste by the processing industries which cause a real environmental problems Peels are the major by-products obtained during the processing of various fruits and these have been shown to be a good source of various bioactive compounds which posses various beneficial effects. It is well known that, by-products represent an important source of sugars, minerals, organic acid, dietary fibre and phenolics which have a wide range of action which includes antitumoral, antiviral, antibacterial, cardioprotective and antimutagenic activities. Thus, new aspects concerning the use of these wastes as by-products for further exploitation on the production of food additives or supplements with high nutritional value have gained increasing interest because these are high-value products and their recovery may be economically attractive... Natural products provide unlimited opportunities for new drug leads because of the unmatched availability of chemical diversity. Use of local resources and crop by-products as livestock feeds is a necessary precondition for profitable production. Several by-products have potential value, especially for ruminants, due to their ability to digest fibre.

Because of increasing threat of infectious diseases, the need of the hour is to find natural agents with novel mechanism of action. It is well known that by-products represent an important source of sugars, minerals, organic acid, dietary fibre and phenolics which have a wide range of action which includes antitumoral, antiviral, antibacterial, cardioprotective and antimutagenic activities. Thus, Peels are the major by-products obtained during the processing of various fruits and these were shown to be a good source of various bioactive compounds which posses various beneficial effects. But, significant quantities of fruit peels (20- 30% for banana and 30 -50% for mango) are discarded as waste by the processing industries which cause a real environmental problems (Zhang *et al.* 2005).

A disposal of these materials in the environment usually represents a problem that is further aggravated by legal restrictions.

Keywords: Fruits, bioactive, cardioprotective, antimutagenic, antitumoral, fibre, phenolics

The processing of fruits results in generation of high amounts of waste materials such as peels, seeds, stones, pomace, rags, kernels and oilseed meals (Joshi and Attri, 2006; Joshi and Sharma, 2011). A huge amount of waste in the form of liquid and solid is produced in the fruit and vegetable processing industry which causes pollution problem if not utilized or disposedoff properly. The waste obtained from fruit processing industry is extremely diverse due to the use of wide variety of fruits and vegetables, the broad range of

How to cite this article: Joshi, V.K. (2020). Value addition to Fruit and Vegetable Processing Waste- An Appraisal. *Int. J. Food Ferment. Technol.*, **10**(2): 35-58.

Source of Support: None; Conflict of Interest: None

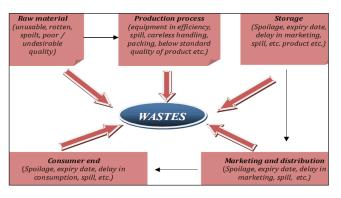
processes and the multiplicity of the product (Joshi and Bhutani, 1995; Joshi and Sharma, 2011; William, 2005). The new aspects concerning the use of these wastes as by-products for further exploitation on the production of food additives or supplements with high nutritional value have gained increasing interest because these are high-value products and their recovery may be economically attractive. Fruit and vegetable peels are thrown into the environment as agro-waste which can be utilized as a source of antimicrobials.

Use of local resources and crop by products as livestock feeds is a necessary precondition for profitable production. Several by-products have potential value, especially for ruminants, due to their ability to digest fibre (Boucque and Fiems, 1988). Natural products provide unlimited opportunities for new drug leads because of the unmatched availability of chemical diversity. The solid waste from fruits and vegetables is of economic value and can be used for manufacturing of various by-products (Gray, 2006). Utilisation of by-products is, however, limited due to the poor understanding of their nutritional and economic value (Schroeder, 1999). This review discusses the potential of the most important byproducts of fruits and vegetable processing as a source of valuable compounds. In a review the focused on the products for use as food products for human and animals but the other products like use for the biogas etc have been excluded.

## Waste from Fruit and Vegetable Processing Industries

#### Quantity and Type

According to FAO (2003), the total waste generated from fruits was estimated as 3.36 million tones (MT) out of the total production of 16.8 MT and particularly for banana it was 6.4 MT. During the preparation of various fruits and vegetable products, large quantities of solid waste material is generated (Fig. 1).



**Fig. 1:** Major sources of pollution load in fruit and vegetable processing industries

Solid waste in the form of various parts from fruits and vegetables in India (Nand, 1994) is given in the Table 1.

Table 1: Fruits and vegetable processing wastes available in
India

Vegetable	Nature of waste	Production (content) (tones)	Approx. waste (%)	Potential quantities of waste (tones)
Mango	Peel, stones	6987.7	45	3144.4
Banana	Peel	2378.0	35	832.3
Citrus	Peel, rag and seed	1211.9	50	6-06.0
Pineapple	Skin, core	75.7	33	24.7
Grapes	Stem, skin and seeds	565	20	_
Guavas	Peel and core and seeds	565	10	_
Peas	Shell	107.7	40	68.3
Tomato	Skin, core and seeds	464.5	20	90.3
Potato	Peel	2769.0	15	415.3
Onion	Outer leaves	1102.0	_	_
Apple	Peel, pomace and seeds	1376.0	_	412.0

Source: Gupta and Joshi, 2000.

#### **Chemical Composition**

The amount of pollution load and characteristics of the waste depend on the food being processed (Arrianitiyannis, 2008). Chemical composition of the wastes from fruits and vegetables show that it is a rich source of various nutrients. So throwing the waste from food processing industries into the river is virtually throwing coins into the sea. Some of these fruit and vegetable wastes are a rich source of vital constituents like carbohydrates, proteins, fats, minerals, fibres etc. Nutrient composition of some of the solid wastes from fruits and vegetables is given in the Table 2.

## Value Addition to the processing Waste

Solid waste from fruit and vegetable industries can be utilized for the preparation of various by-products. Both with and without fermentation and nonfermentatively the wastes from different sources can be converted into value added products. The possible by-products which can be prepared are given in the Table 4 as well as explained in the subsequent sections.

## **Essential oils**

Citrus wastes are rich source of oil, pectin and variety of by-products. World production of essential oils extracted from all varieties of fruits especially citrus is about 1600 tonnes of orange oil, 25000 tonnes of lemon oil and 180 tonnes of grapefruit oil (Wright, 1995). The failure or inability to salvage and reuse

Waste	Moisture (g)	Protein (g)	Fat (g)	Minerals (g)	Fibre (g)	Carbohydrate (g)	Ref. no.
Apple pomace	_	2.99	1.71	1.65	16.16	17.35	18
Mango seed kernel	8.2	8.50	8.85	3.66	_	74.49	21
Jack fruit (inner and outer portion	8.5	7.50	11.82	6.50	30.77	14.16	35
Jack fruit seeds	64.5	6.60	0.40	1.20	1.50	25.80	16
Jack seed flour	77.0	2.64	0.28	0.71	1.02	18.12	36
Passion fruit peel	81.9	2.56	0.12	1.47	5.01	_	30
Banana peel	79.2	0.83	0.78	2.11	1.72	5.00	26
Sweet orange seeds	4.00	15.80	36.90	4.00	14.00	_	22
Watermelon seeds	4.3	34.10	52.60	3.70	0.80	4.50	16
Muskmelon seeds	6.8	21.00	33.00	4.00	30.00	_	33
Pumpkin seeds	6.0	29.50	35.40	4.55	12.00	12.53	23
Banana stem							
Central core	93.1	0.30	0.03	1.04	0.68	1.20	27
Outer hard	91.9	0.12	0.06	0.98	1.81	2.44	27
Fibrous sheath							
Press juice from stem	98.6	0.05	_	0.63	_	0.41	27

Table 2: Composition of different fruit wastes (per 100g)

 Table 3: Characteristics of food industry wastes

Product	COD (mg/L)	BOD (mg/L)	pH	
Apple	395-37,000	240-19,000	4.1-08.2	
Beets	445-13,240	530-06,400	5.6-11.9	
Carrots	1,750-02,910	817-01,927	7.4-10.6	
Cherries	1,200-03,795	660-01,900	5.0-07-9	
Green beans	78-02,200	43-01,400	6.3-0.83	
Peas	729-02,284	337-01,350	4.9-0.92	
Sauerkraut	470-65,000	300-41,000	3.6-0.68	
Tomatoes	652-02,305	454-01,575	5.6 - 10.8	
Wine	4,95-12,200	363-07,665	3.1-09.2	

Source: Hang and Walters; 1989; Johar et al. 1960.

Fruit/Vegetable	Waste (%)	Nature of waste	By-products
Apple	20-30	Pomace	Juice, wine, vinegar, pectin, cattle feed, citric acid, lactic acid.
Citrus			
i) Orange	50	Peels, seeds and pulp	Essential oil, pectin, cattle feed, peel candy etc.
ii) Lime	60	Peels, seeds and pulp	Essential oil, pectin, cattle feed, peel candy etc.
Mango	40-60	Peel and pulp	Pectin, cattle, feed, alcohol
Peels	12-15	Fibre	Wine, vinegar, juice
Pulper waste	5-10	Hull & kernel	Fat, tannins, starch
Kernels	15-20	Peel, core, trimming,	Juice, wine, syrup, bromeline,
Pineapple	30-60	Shreds	Cattle feed, biogas
Tomato	20-30	Core, peel and seeds	Animal feed, seed oil and meal
Potato	_	Peel and coarse solids	Animal feed, single cell protein

Table 4 : Possible by-products from solid wastes in fruit processing industries

Source: Bhalerao et al. 1989; Srirangrajan and Shrikhande, 1977.

such materials economically result in generation of unnecessary waste and depletion of natural resources (Bhalerao *et al.* 1989).

Lime and bergamot are among the highest priced oils. The extraction method depends upon the type of juice extractor used in plant. Mandarin essential oil is extracted in small quantity at different processing units at Bangalore, Nagpur, Abohar (Punjab) and Sikkim. Mandarin oil is also extracted in small scale unit based on orange peels collected from fresh juice vending stands. Lime oil is extracted in India at Uttrayan, Jalgaon and Kodur.

#### Pectin

Pectin is an important component of citrus and apple. The pectin content of the citrus waste is upto 40% of fresh weight and apple waste comprises of 20% pectin. The thick hard rind of the passion fruit can also be used for the pectin extraction. Grape can be a suitable source of commercial source of pectin. Majority of pectin produced in the world is extracted from citrus peels. Pectin is used mainly for jam making, pharmaceutical and several other industries. Two citrus processing units in Uttrayan, and Kodur are producing lime pectin in a small quantity. India is still importing about 160 tonnes of pectin valued at about ₹ 10 crores for fruit and vegetable processing industry alone. Manufacture of "*Genu*" pectin in

Denmark, almost commands a virtual monopoly by carrying out year round production after procuring dried citrus peels of requisite quantity from different parts of the world. Mango peels which are also available in plenty from processing factories, have also been shown to be a good source of pectin (Table 5).

Maximum pectin yield 21.0% was obtained on soaking finely ground and defatted mango peel in sulphuric acid solution of pH 2.5 at 80°C for 120 minutes. Maximum pectin was precipitated from the extract by adding 95% ethanol at the rate of 200 ml litre. Anhydrogalacturonic acid and methoxyl contents of pectin obtained under these optimum conditions were 72.80% and 9.77% respectively while equivalent weight value was 943. These chemical characteristics values of mango peel pectin were within the accepted limit of good quality pectin.

pH of the solution played a significant role in the extraction of pectin. Maximum amount of pectin 21.0% was obtained with sulphuric acid solution of pH 2.5 at 80°C after 120 minutes extraction time while minimum amount of pectin (13.45%) was obtained with hydrochloric acid solution under the same extraction conditions (Table 6). However, nitric acid solution extracted 15.11% pectin from mango peels, which is comparatively more than hydrochloric acid solution of pH 2.5. Earlier workers also obtained

Fruits	Yield % (dry wt)	Methoxyl content (%)	Anhydrouronic acid	Jelly grade
Mango peels	18-19	8.99	58.40	155
Dashehari	15-16	8.07	54.60	175
Langra	13.0	9.20	61.12	200
Alphonso	15.7	8.31	_	200
Totapari	20.2	9.20	71.20	277
Assam lemon	_	9.86	84.73	250
Mandarin	_	9.31	79.89	200
Pumello	26.5	6.12	47.05	350
Galgal	15-18	8.40	59.40	200
Apple pomace	9.0	7.50	66.80	227
Raw papaya	9.4	8.90	79.90	_
Guava	_	3.50	45.10	75
Cashew apple	_	9.28	78.36	150

Table 5: Quality of pectin obtained from different fruit sources

Source: Srivas and Pruthi, 1976; Chaliha et al. 1963; Beerh et al. 1976; Pruthi et al. 1960.

Table 6: Effect of Different Mineral Acids Solution on the Yield of Pectin (%age)

Evereteete		Extractio	Viold (Domontopo)	
Extractants	pH	Temp. (°C)	Time (Minutes)	— Yield (Percentage)
Hydrochloric Acid	2.5	80	120	13.45±0.7
Sulphuric Acid	2.5	80	120	21.0±0.5
Nitric Acid	2.5	80	120	15.11±05

Mean Value: S.D. Triplicate Determinations; Source: Rehman et al. 2003.

variable amounts of pectin from different fruit waste materials using different mineral acids. Better extraction of pectin with sulphuric acid might be due to the presence of sulphate ions in soaking solution.

About 7.20, 11.00 and 21.0% pectin was precipitated when ethanol was added into the filtrate at the rate of 50, 100 and 200 ml litre per litre, respectively. Similarly, pectin yield was 5.40, 9.00 and 14.44% after the addition of acetone in the filtrate at the rate of 50, 100 and 200 ml litre per litre respectively. These results revealed that maximum amount of pectin (21.0%) could be obtained by the addition of ethanol at the rate of 200 ml litre<sup>-1</sup>.

# Fat

The stone content of mango contain 9-23% with an average of 15% (Palaniswamy *et al.* 1974). According

to one estimate, 0.3 million tones of dry mango kernels are available annually from which 30,000 tonnes of mango fat valued at ₹ 20 crores, could be obtained. In 1985, 1035 tonnes of mango fat were produced although its potential is reckoned at not less than 48,000 tonnes. In case of grapes from the pomace, the seed can be separated and pressed to extract oil, which is edible in its refined state. From the waste, 10-15% of oil can be extracted. Peach and apricot kernels are used for extraction of the oil for industrial use (Joshi and Bhutani, 1995). It is used in the pharmaceuticals and the cosmetic industry for the manufacture of the soap and cream etc. The thick hard rind of passion fruit and its seeds are used for the recovery of oil, respectively. The tomato seeds can be separated and utilized for the extraction of edible oil. They are the good source of proteins and amino acids.

## Starch

Banana pseudo-stems are used for the extraction of about 5% edible starch. The method for starch extraction from pseudo-stems has been standardized and physico-chemical properties of starch have been studied (Subramanyam *et al.* 1957). Likewise, 1,40,000 tonnes of starch may also be available from mango seed kernels (Das and Banerjee, 1952).

## **Dietry fibre**

The term 'dietary fibre' is generally understood to mean vegetable polysaccharides and lignins that retain their resistance when exposed to the influence of digestive enzymes in the human gastrointestinal tract. The health-promoting properties of dietry fibers have been recognized for several decades including their ability to bind a number of substances, including cholesterol and gastric juice (Jenkins *et al.* 1998).

Dietary fibre consists of substances like cellulose, hemicellulose, lignins and pectins, resins and waxes (Prosky 1999). Dietary fibre plays an important role in the prevention and cure of diabetes, obesity, atherosclerosis, heart diseases, colon cancer and colorectal cancer (Ferguson 2005). Hemicellulose and pectin have a remarkable capability of binding metal ions, as is the cellulose and lignin, though to a smaller extent, because the source of origin notably affects the metal binding properties of the two fractions (Nawirska 2005). Epidemiological data have revealed a causal link between civilization diseases and diets poor in dietary fibre. In developed countries, the low DF content in human diet is blamed for the development not only of civilization diseases (atherosclerosis, obesity, diabetes, tooth decay) but also of non-infectious diseases of the gastrointestinal tract (chronic constipation, appendicitis, polyps, tumors) (Rodrígez et al. 2006). To produce DFenriched preparations those parts of cereals, fruit and vegetables that are rich in non-digestible carbohydrates are used primarily. The starting materials for the production of DF preparations are bran, straw, corn cobs and chaff, as well as the byproducts or wastes from industrial processing of fruit and vegetables, i.e. apple, currant, citrus fruit, carrot,

tomato, melon or spinach pomace. Their utilization is convenient and cost-effective and, what is more, enables rational management of troublesome wastes.

Dietry fibres are extracted from apple and pear pomace by several producers. The extraction process involves mechanical filtration, dehydration of filtered solids and screening. The apple and pear pomace contains 56% and 75% fibres, respectively. The product prepared from fruit dietary fibre having same consistency as that of wheat and used in manufacturing of bread, baked foods cereals, and in pharmaceuticals (Morris, 1985). On laboratory scale, fibres from apple pomace have been extracted by solvent extraction (Walter *et al.* 1985).

## Fruit juices, syrup and other edible products

Peels and cores from apple and pear processing plant used in manufacturing of fruit juice. Pectinase enzymes are used to facilitate juice recovery by depectinization. The pomace left after extraction of cane berry juice is used in manufacturing of cane berry sauce. Orange peels, sliced and blanched are used in preparation of marmalade. Apple pomace has been utilized in the production of various edible products. These include apple sauce, jam, toffes, biscuits, etc using apple pomace in various proportions.

## Acids

Various acids such as citric acid, lactic acid and vinegar can be produced using the waste residues from different fruit and vegetables.

Citric acid can be prepared from lime, lemon, apple, galgal etc. The juice is first fermented naturally to remove gum, pectin and sugars which hinders its filtration. The fermented juice is then treated with filter aid at 60° to 66°C and then filtered. Hydrated lime and calcium carbonate are added to precipitate the calcium citrate. The precipitates are separated and dried quickly to avoid discoloration. It is then, treated with conc.  $H_2SO_4$  to decompose the citrate into citric acid. From the apple pomace the citric acid can be produced by the citric acid producing fungal strains of *Aspergillus niger*. Apple pomace has proved

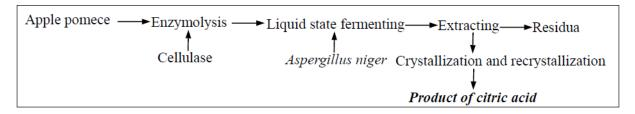


Fig. 2: Process flow of citric acid production from apple pomace

to be a good substrate for citric acid production. From unfermented juice, calcium citrate may be prepared and strong solution of sodium carbonate is added to form sodium citrate. The precipitated calcium carbonate prepared can be filtered of and concentrated to crystallize to form sodium citrate (Hang *et al.* 1977).

Apple pomace as a raw material for lactic acid manufacture has advantages, like high content of free glucose and fructose, that are excellent carbon sources for lactic acid production, high content of polysaccharides (cellulose, starch and hemicelluloses) that can be enzymatically hydrolysed to give monosaccharides, presence of other compounds (monosaccharides different from glucose and fructose, di- and oligo-saccharides, citric acid and malic acid) that can be metabolised by lactic bacteria and the presence of metal ions (Mg, Mn, Fe, etc.) that could limit the cost of nutrient supplementation for fermentation media.

## Vinegar

It is also been prepared from fruit waste by alcoholic fermentation and then, the *Acetobacter* bacteria are used for acetic acid production. It can be prepared by Orleans slow process or German quick process. It can also be produced by mixing apple pomace with molasses in ratio 2:1 (Joshi and Joshi, 1990). Vinegar production from orange peel has also been made successfully (Gera and Kramer, 1969). The peel and core of the pear can be fermented in alcoholic beverages called 'Perry' which can be converted into fruit vinegar by further acetic fermentation. Pineapple vinegar also made to small extent in India.

## Colours

From ancient times, natural colours have been used to give food an attractive appearance. The addition of synthetic colours to food products has become a controversial subject because of their toxic effect and have been banned in some cases. Natural colour and nature-identical colours such as p-carotene, chlorophyll and anthocyanin are used. The extracts of colours from fruit waste can be used in fruits and vegetable industry. The important colours are orange red from carotenoids and dark red from anthocynanins. The flow-process preparation of biocolour from plum pomace has been in depicted Fig. 2.

About 70% of carotenoids of the whole citrus fruit are concentrated in flavedo. The main component are xanthophylls, but these depend upon ripeness, soil condition and other factors (Gross, 1977). The extraction of carotenoids is not easy because they are insoluble in water. There are many ways for extraction of colour from wet peels (Ting and Herdrickson, 1969). The terpene like *d*-limonene is added to the mixture in order to absorb the readily extracted caroteniods. After centrifuging the solid particles, the liquid is again centrifuged to remove *d*-limonine, which contains 75% of carotenoids present in the flavedo. The oil phase is dewatered, concentrated and purified to about 36% solution of carotenoids (Kanna et al. 1984). Extraction of color from dried citrus peel, flakes are shredded and treated with lime to a pH 8.0 to 9.0. They are then, pressed and dried in rotating drier with a directly heated drum in which temperature is carefully controlled to avoid over-heating. The dried peel is stored in cool silo and colour extraction is done as soon as possible to prevent loss of carotenoids.

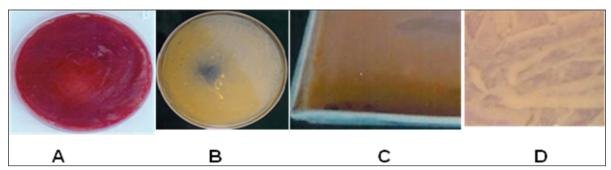
Anthocyanins are present in many dark coloured fruits which are sensitive to heat, metals, pH and air. The concentration of colour in grapes depends upon the temperature during ripening. The most abundant colour pigment in grape is melvidin 3-acetyl glucoside which is found mainly in the skin of the fruits.

Fruits like plum also have anthocyanin, as their pigment especially in the skin. Pomace produced as waste from processing of plum is a rich source of pigment. Technology for production of biocolours from plum has been optimized and a flow sweet for the process is depicted in Fig 3.

## **Microbial pigments**

Food colors are used for increasing appeal of food by making them more attractive. But synthetic colours have adverse effect on health so their use in colouring foods is of great concern. Microorganisms like *Rhodotorula, Sarcina Cryptococcus, Phaffia rhodozyma, Monoascus purpureus* and *Bacillus spp* are used for the production of pigment by fermentation of waste from fruits & vegetable industries (Joshi *et al.* 2003). *Rhodotorula* used for the production of carotenoids pigment from apple pomace (Joshi and Attri, 2005; Joshi and Rana, 2008) using solid state fermentation. Moreover, microbial colours have been found to have anti-neoplastic activity (Nair, 1994).

Apple pomace due to presence of several nutrients proved to be a good component of medium to produce microbial pigments. It has been utilized for the production of microbial colours using SSF. It has been used successfully for cultivation of Rhodotorula for pigment production (Sandhu and Joshi 1997; Joshi and Attri, 2005). The effect of carbon and nitrogen sources on yield and carotenoids production by Chromobacter sp. a dark red colour producing bacteria showed that apple pomace at a concentration of 20 g/l gave maximum yield of biomass and carotenoids in the basic medium. The use of maltose (0.3%) in the apple pomace based medium produced the maximum yield of biomass (6.65 g/l) and carotenoids (46.33 mg/100g). Amongst the different nitrogen sources tried, potassium nitrate (0.1%) gave the maximum production of biomass (6.50 g/l), carotenoids (46.60 mg/100g) and beyond this concentration, both yield and carotenoids were reduced. A pH value, 6.0 was found optimum, whereas a temperature of 35 °C produced the highest carotenoids with incubation period of 48 h. The use of 50 g/l of apple pomace in the medium gave the highest yield of biomass and carotenoids. Maltose (0.2%) was the best carbon source. A pH range of 5.5 to 6.0 was optimized whereas a temperature of 30 °C and incubation period of 72 hrs produced the highest amount of carotenoids. 10-50g/L of apple pomace have been incorporated to the basic medium for the producton of Rhodotorula (pink colour) *Sarcina* sp. (dark yellow), *Chromobacter* sp. (dark red). The production of pigment in apple pomace based medium using SSF Micrococcus gives the better yield of biomass and carotenoids. Rhodotorula sp. has been best grown at a temperature of 30 °C for 72 hours at pH 5.5 in the apple pomace based medium whereas



A = Chromobacter sp. on a petriplate; B = Sarcina sp. on a petri-plate; C = Rhodotorula sp. in tray; D = Micrococcus sp. in tray

Fig. 3: Colour producing microorganisms grown on apple pomace based medium

Waste	Microorganisms utilized	Enzyme produced
Apple pomace	Trichoderma viride, Aspergillus spp., T. reesei, A. niger, Pleurotus spp., T. reesei, A. phoenicis and Cerrena, unicolor	Cellulase, Xylanase and Ligninase
Agro wastes	Candida utilis, A. phoenicis, Cerrena unicolour, Coriolus hirsutus and Pleurotus ostreatus	Invertase
Bagasse	Cellulase Xylanase Cellulase	B-glucosidase
Grape wine trimming dust Sauerkraut waste Sugar beet pulp Tea production waste	Cellulase & B-glucosidase Cellulase & Xylanase Cellulase	CMCase, Xylanase and Laccase

Table 7: Production of enzymes from processing waste by fermentation

Source: Ref. [61].

*Chromobacter* sp producing dark red colour, grew best at temperature 35<sup>o</sup> C with pH of 6.0 for 48 hours. Pigment production from *Sarcina* and *Micrococcus* have also been optimized (Attri and Joshi, 2005 and Joshi *et al.* 2007)

## Flavour

Microbes are used to prepare flavours from the fruit and vegetables waste. The specific aroma and flavour like fruity, spicy, pyrazines, terpenes, lactones and esters are produced from waste by fermentation and the availability of microbial products have been cheap and renewable (Nair, 1994).

#### Gums

Microbial gums like Xanthan can also be produced from the waste. Cabbage waste is utilized for the production of Xanthan by *Xanthomonas compestris* (Lilly *et al.* 1958). The other sources of xanthan are molasses, grains, hydrolyzed lactose from cheese whey.

## Enzymes

Fruits and vegetable waste are used for the production of various enzymes like invertase form sauerkraut waste by fermenting with *Candida utilis*. From baked beans fungal amylase has been produced (Gupta and Joshi, 2000). Dried apples are used for the production of cellulose and xylanase by *Trichoderma viridae* and *Aspergillus spp* (Joshi *et al.* 1999). Apple pomace has proved to be a good substrate for production of many enzymes like amylase, xylanase, pectinases and cellulose (Bhalla and Joshi, 1993). Production of pectinase from apple pomace is promising due to several advantages like easy availability of cheaper raw material and easier processing of the substrate. Pectinase enzymes include pectin methylesterase (pectin esterase) and depolymerising enzyme polygalacturonase and lyases). Pectin esterase hydrolyses the pectin to methanol and polygalacturonic acid (Broeck et al. 1999) and the enzyme polygalacturonase further hydrolyses the polygalacturonic acid into monogalacturonic acid by breakingthe glycosidic linkage (Sakellaris et al. 1988). Pectinase is produced by several fungi including Aspergillus sp., Botrytis cinerea, Fusarium moniliforme, Rhizoctonia solani, Rhizopus stolonifer, Trichoderma sp., Neurospora crassa, etc., but Aspergillus is the major source. Among pectinases, pectin esterase (E.C. 3.131.11) is the first enzyme of pectin hydrolysis that catalyses the hydrolysis of methylated carboxylic ester group in pectin into pectic acid and methanol (Joshi et al.). In solid state fermentation of apple pomace with Aspergillus, 1:3 dilution (w/v) at pH 4.0, incubation temperature of 25oC for 96 hours was found optimum for higher PME production (Parmar, 2004). Ammonium sulphate @ 0.2 per cent and sodium chloride @ 0.5 per cent gave the highest PME production. The SSF gave 2.3 times higher PME activity than SmF. Enzymes like amylase, xylanase and cellulase have been produced from apple pomace as a substrate.

The evaluation of pectinases done in plum, peach, pear and apricot showed that the juice recovery of enzymatically treated pulp increased significantly depending upon the type of pulp and improved phsico chemical characteristics and sensory quality of enzymatically extracted juices. The maximum production of cellulase (5 units) and xylanase (4.2 units) was obtained by the use of *Trichoderma viride* and *Aspergillus niger*, respectively. The potential of apple pomace as a substrate for the production of  $\beta$ -fructofuranosidase synthesis by *A. fumigatus*, *A. foetidus* and *A. niger* was studied by Hang and Woodams (1994).

## Single cell proteins

The single cell protein based on the microbial growth and microbial biomass and can be used as protein supplement for feed or food (Girujie *et al.* 1992). A number of micro-organism like yeast, fungi, algae and bacteria can be employed for the production of SCP and each of them has its own advantages and disadvantages. The wastes are used for the growth of the micro-organism as starting material for fermentation and SCP production by assimilation (Flickiger and Taso, 1978).

Apple pomace is a rich source of nutrients like carbohydrates, dietary fibre, minerals, and vitamin C (Joshi, 1998). It contains pectin (12.7%), lignin (12.8%), hemicelluloses (5%), cellulose (17.6%), and starch

(17.9%) (Kennedy et al. 1999). Beside these apple pomace contains several mineral nutrients, including carbon (44.56%), oxygen (44.78%), hydrogen (6.18%), chlorine (1.02%), and nitrogen (0.57%) (Kennedy et al. 1999). SCP can be prepared from apple pomace by Trichomonas viride and Aspergillus niger under SSF and LSF condition. Apple pomace having high lingocellulose and protein content can be co-cultured with yeast and mold fermentation in SSF (Bhalla and Joshi, 1994). Grape waste used as a substrate for Aspergillus niger to generate 35% crude proteins and cellulose. Citrus and pineapple waste has also been utilized to generate SCP by using Fusarium (Bahar and Azueze, 1984). Cassava is a carbohydrate rich substance but it is poor in protein. The protein content of cassava upto 20% by using Aspergillus niger has been achieved. It has also been treated concomitantly for producing SCP using Endomycopsis fibuliger and Candida utilis (Lal et al. 1991). Aspergillus tamari has been employed to produce SCP from sugar beet pulp on a pilot scale with the protein content of about 22.4% in 48 h (Gray and Abou-el-Seound, 1966). Mixed cultures of Trichoderma and yeasts, and a combination of Kluyveromyces maximas efficiently converted beet pulp into protein and offered a maximum yield of 51% (Ghanem, 1992).

Waste from fermentation industry e.g. sauerkraut brine with high BOD and salt content has successfully been used for the growth of a number of yeasts

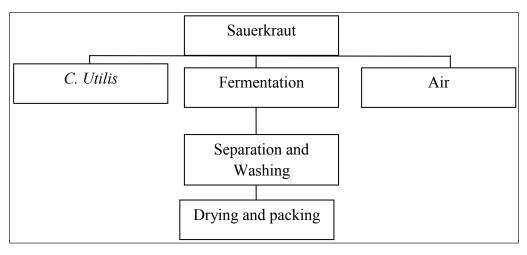


Fig. 4: SCP production from Sauerkraut

even in non-sterile conditions but *Candida utilis* was preferred most as it gave higher yield in a short time. This process does not need pH adjustment and nutrient addition, and can remove 90% BOD within 24 hours (Hang *et al.* 1977). *Saccharomyces cerevisiae* and *Torulopsis utilis* have been successfully grown on the molasses with protein yield of 42-47% and 36-38%, respectively. With addition of corn steep liquor, the protein yield increased to 60 and 52.6%, respectively. *Saccharomyces cerevisiae* had 50% protein, 2.5% fat and 13% minerals while *Torulopsis utilis* had 42% protein, 5.6% fat and 15.8% minerals.

The waste from brewery and distilleries also supported the production of SCP (Gera and Kramer,1969). It can also be produced from baked bean waste using *Aspergillus fotidus*. Potato peels contained significantly highest dry matter and carbohydrate content as compared to other wastes. Symba-yeast on potato waste has successfully been propagated (Skogman, 1976)). When two yeasts i.e. *Saccharomcyes fibuliger* and *C. utilis* were grown symbiotically, the BOD was reduced to 90% with a yeast yield of 300 kg/hl with 48% protein.

Potato peels supplemented with 0.04% ammonium chloride have also been used for the production of protein by using a non-toxic fungi *Pleorotus ostreatus* (Kahlon and Arora, 1986). Similarly, waste from orange, sugarcane and grape processing industry have also been utilized for the production of SCP (Nicolini *et al.* 1987 and Nigam, 1990).

 
 Table 8: Food processing waste used as SCP/animal feed after microbial fermentation

Waste	Microorganisms utilized
Apple pomace	Saccharomyces cerevisiae, Candida utilis,
	Torula utilis, Aspergillus niger
Soy bean	Rhizopus oligosporus

Source: Nigam and Singh, 1996.

#### Amino acids

The amino acids used as additive in the food, feed and as a flavouring agent have been produced from the waste. Bacteria like *Coryenebacterium*, *Glutamicum*, Arthobacter and Brevibacterium falavum are used for the manufacture of glutanmic acid, starch solution, cane molasses and beet molasses are used as substrate. Glutamic acid in the form of monosodium glutamate or ajinomoto is used as flavouring agent in food. Lysine is also manufactured by fermenting cane molasses, beet molasses or starch hydrolysis using bacteria *Coryenebacterium glutamicum*. It is used as salt form in bread and cookies and not synthesized in human body and used in animal feed (Marwaha and Arora, 1999).

Table 9: Functional properties of produced yeast SCP biomass

Parameter Value	Parameter Value
(Mean ± S.D)	(Mean ± S.D)
Water holding capacity (%)	$303.40 \pm 0.30$
Oil absorption capacity (%)	$196.50 \pm 0.20$
Foaming capacity (%)	$10.60 \pm 0.20$
Loose bulk density (g/ mL)	$0.65\pm0.01$
Packed bulk density (g/ mL)	$0.66 \pm 0.01$

Source: Bacha et al. 2011.

#### Vitamins

*Bacteria* like *Pseudomonas denitrificans, Propionibacterium shermanii* and *Streptomycetes* have been used for commercial production of vitamin  $B_{12}$  from waste like soyabean meal, corn steep liquor, fish meal, meat extract, etc. Corn steep liquor has also been used as a substrate for a mold *Ashbya gossypii* to produce vitamin  $B_2$  or riboflavin. β-carotene which is a precursor of vitamin A, and also as a pigment used in food industry, can be produced by microbial fermentation, using fungus *Blackeslea trispora* and algae *Dunaliell* (Marwaha and Arora, 1999).

#### Phytochemicals

Nowadays, there is a growing interest in finding phytochemicals as an alternative to synthetic substances, which are commonly used in the food, pharmaceutical and cosmetic industry. Clinical studies support the role of the plant food phytochemicals as health-promoting functional food components. This idea is supported by the consumer's concern about

the safety of products containing synthetic chemicals because these synthetic molecules are suspected to cause or promote negative health effects. Recent studies showed that the phytochemicals in fruits and vegetables are the major bioactive compounds with human health benefits. Epidemiological studies have pointed out that the consumption of fruits and vegetables imparts health benefits, e.g. reduced risk of coronary heart disease and stroke, as well as certain types of cancer. Apart from dietary fibre, these health benefits are mainly attributed to organic micronutrients such as carotenoids, polyphenols, tocopherols, vitamin C and others. Flavonoids from fruits and vegetables probably reduce risks of diseases associated with oxidative stress, including cancer. Apples contain significant amounts of flavonoids with antioxidative potential.

Both cultivated and wild berries are unpolluted and low in energy, and they are also an important source of antioxidant vitamins and fibre. Berries also contain different bio-active components, such as phenolic phytochemicals (flavonoids, phenolic acids, polyphenols) (Hakkinen *et al.* 1999).

It has been established that consumption of fruits rich in phytochemicals helps to avoid coronary heart disease (Hertog *et al.* 1993), stroke (Keli *et al.* 1996) and lung cancer (Knekt *et al.* 1997). Notable are also the antibacterial properties of berries. The cloudberry (*Rubus chamaemorus*), raspberry (*Rubus idaeus*), and bilberry (*Vaccinium myrtillus*) and crowberry (*Empetrum nigrum*) were effective against all of the bacterial strains tested. Bog bilberry (*V. uliginosum*) inhibited all the gram-positive bacteria, but not gram-negative *E. coli, S. aureus, B. subtilis* and *M.luteus* (Rauha *et al.* 2000). Fig. 5 shows the flavonoid content of different Finnish berries.

## Antioxidants

There is some evidence that chronic diseases, such as cancer and cardiovascular disease, may occur as a result of oxidative stress (Kelly *et al.* 2003). The consumption of food rich in natural antioxidants, as well as food enriched with them, ensure the desirable antioxidant status and helps in prevention of the development of diseases caused (linked) by oxidative stress. The role of antioxidant phytochemicals in the prevention of these diseases has been mainly attributed to the prevention of LDL oxidation through a scavenging activity against peroxyl and hydroxyl radicals (Djilas *et al.* 2009). Apple peels have high concentrations of phenolic

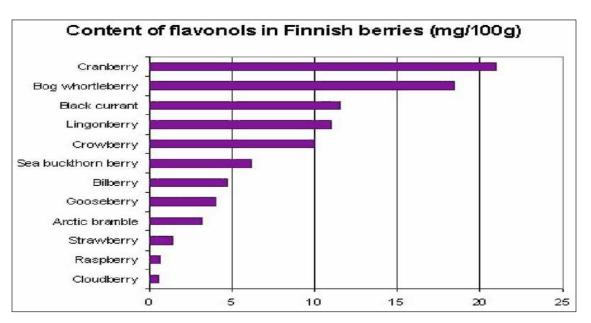


Fig. 5: Flavonol content of Finnish berries (Hakkinen et al. 1999)

compounds and may assist in the prevention of chronic diseases. Phenolics are a much diversified group of secondary plant metabolites, which includes simple phenolic, phenolic acids (benzoic and cinnamic acid derivatives), lignans, lignins, coumarins, flavonoids, stilbenes, flavonolignans and tannins. Many of phenolic compounds have shown strong antioxidant properties as oxygen scavengers, peroxide decomposers, metal chelating agents, and free radical inhibitors . Besides antioxidant activity, phenolic compounds have a wide range of action which includes antitumoral, antiviral, antibacterial, cardioprotective, and antimutagenic activities (Djilas et al. 2009). Apple pomace has been shown to be a good source of polyphenols which are predominantly localized in the peels and are extracted into the juice to a minor extent. A conventional apple juice production (straight pressing of apple pulp or pressing after pulp enzyming) resulted in a juice poor in phenolics and with only 3-10% of the antioxidant activity of the fruit they were produced from (sluis et al. 2002). Polyphenols are one of the phytochemical groups whose "protective" properties include antioxidant, antimicrobial, anticancer and cardiovascularprotective activities (Bendini et al. 2006). Different in vitro model systems were employed to evaluate the antioxidant properties of apple pomace polyphenols. For example, Lu and Foo determined DPPH and superoxide ion radical scavenging activities of apple pomace polyphenols, and also their antioxidant property in the  $\beta$ -carotene/linoleic acid system. The polyphenols examined were epicatechin, its dimer (procyanidin B2), trimer, tetramer and oligomer, quercetin glycosides, chlorogenic acid, phloridzin and 3-hydroxy-phloridzin. All the compounds showed strong antioxidant activities, and their DPPHscavenging activities were 2-3 times and superoxide anion radical-scavenging activities were 10-30 times better than those of the antioxidant vitamins C and E. The antiradical activity of apple pomace was tested by measuring their ability to scavenge DPPH and hydroxyl radicals by ESR spectroscopy. The highest DPPH (EC DPPH 50 = 6.33 mg/ml) and hydroxyl (EC OH 50 = 26.11 mg/ml radical scavenging activities were obtained in the case of Reinders pomace.

The total phenolics, total flavonoids, total flavan-3-ols, and some individual phenolic compounds contributed significantly to the antiradical activities of apple pomace (Ćetković *et al.* 2008)

The extraction of crushed grape pomace with a mixture of ethyl acetate and water yielded phenolic compounds displaying antioxidant activities comparable to BHT in the Rancimat test. Catechin, picatechin, epicatechin gallate and epigallocatechin were the major constitutive units of grape skin tannins (Souquet et al. 1996). A new class of compounds, aminoethylthio-flavan-3-ol conjugates, has been obtained from grape pomace by thiolysis of polymeric proanthocyanidins in the presence of cysteamine (Torres et al. 2001). The antioxidant activity of the extracts obtained from grape by-products was analyzed by different in vitro tests: scavenging of the stable DPPH radical, reactive  $\bullet$ OH, O<sub>2</sub>  $\bullet$ - and of authentic peroxynitrite (ONOO-). For example, Lacopini et al. evaluated the extracts obtained from skin and seeds of 10 native Tuscan and international Vitis vinifera varieties for their antioxidant activity and subjected to HPLC-UV analysis to quantify the content of five phenolic constituents of biological interest: catechin and epicatechin in seeds and quercetin, rutin and resveratrol in skin extracts. All the five phenols investigated possessed strong activity. Quercetin, antiradical catechin and epicatechin showed maximum activity (respectively, IC DPPH• 50 5.5, 6.7 and 6.8 M, and IC ONOO-50 48.8, 55.7 and 56.7 M). Mandić et al. obtained grape seed extracts (GSEs,) from Italian and Rhine Rieslings and examined their antioxidant activities using ESR spectrometry. IC50 values were between 0.1016 and 0.0445 mg/ml for the stable DPPH radicals in ethanol and ethyl acetate extracts of Italian (I-i and II-i) and Rhine (I-r and II-r) Rieslings, and for the very reactive OH radicals they were between 0.2759 and 0.0352 mg/ml. Recent reports indicate a wide range of biological activities, e.g. radioprotective effects, the prevention of cataract antihyperglycemic effects the enhancement of postprandial lipemia, the modulation of the expression of antioxidant enzyme systems, the inhibition of the protein kinease activity of the epidermal growth factor receptor, protective effects against oxidative damage in mouse brain cells , and anti-inflammatory effects. The high efficiency of natural phenolic extracts obtained from grape seeds as potent antioxidants was confirmed, by the fact which encourages the prospect of their commercialization as natural powerful antioxidants in foods in order to increase the shelf life of food by preventing lipid peroxidation and protecting from oxidative damage. Many of the grape seed products are commercially available. Flavonoids from citrus that have been extensively studied for antioxidative, anti-cancer, anti-viral, and anti- inflammatory activities, effects on capillary fragility, and an observed inhibition of human platelet aggregation (Miyake et al. 1997). Recent research suggests that citrus fruits possess another health benefit phytochemicals called limonoids, highly oxygenated triterpenoid. Citrus limonoids appear in large amounts in citrus juice and citrus tissues as water soluble limonoid glucosides or inseeds as water insoluble limonoid aglycones. The limonoid aglycones are responsible for the development Currently limonoids are under investigation for a wide variety of therapeutic effects such as antiviral, antifungal, antibacterial, antineoplastic and antimalarial. Certain limonoids are insecticides such as azadirachtin from the neem tree. Most recently several limonoid aglycones and a mixture of limonoid glucosides were administered in vitro to estrogen dependent and estrogen independent human breast cancer cell lines (Jacob et al. 2000).

#### Antimicrobics

Several mechanisms have evolved in microorganisms, which confer them with antimicrobial resistance. Three mechanisms predominate in antimicrobial resistance: (1) enzymatic inactivation of the antimicrobial agent, (2) substitutions, amplifications or modifications of the drug target reducing the affinity of the drug to the target or (3) reduced access of the antimicrobial agents to the target by means of permeability barriers or efflux pumps (Sundsfjord *et al.* 2004; Fluit *et al.* 2001). These mechanisms can

either chemically modify the antibiotic, or it becomes inactive through physical removal from the cell, or modify target site so not recognized by the antibiotics.

The antimicrobial constituents are present in all parts of the plant viz. bark, stalks, leaves, fruits, roots, flowers, pods, seeds, stems, latex, hull and fruit rind. Recent research has revealed that fruit peels and seeds, such as grape seeds and peels (Jayaprakasha *et al.* 2003), pomegranate peel (Singh *et al.* 2002), wampee peel (Prasad *et al.* 2010) and mango seed kernel (Kabuki *et al.* 2000) may potentially possess antimicrobial property.

The fruit and vegetable peel extracts showed better antifungal activity than antibacterial activity; Gramnegative bacteria were more susceptible than Grampositive bacteria which contradict the previous reports that plant extracts are more active against Gram positive bacteria than Gram negative bacteria (Rabe *et al.* 1997). The Gram-positive bacteria contain a single outer peptidoglycan layer, which is not an effective permeability barrier (Costa *et al.* 2008). The most susceptible organism was fungi *C. glabrata* and *Gram-negative K. pneumoniae. M. indica* showed maximum and best antimicrobial activity (Table 10).

## Organic compounds

SSF technique has been used to produce organic compounds like butanol, acetone, citric acid, acetic acid and lactic acid from molasses (Gera and Kramer, 1969). The 2,3 butylene glycol can be produced by fermenting citrus peel juice and citrus waste after adding molasses (Long and Patrick, 1961).

#### Ethanol

Fruits processing residues like rejects of sorting and liquid waste that contain sugar can be converted to ethanol through fermentation. Ethanol is used as transport fuel however; its production is expensive process involving fermentation and distillation. The waste from processing industry like cellulose and hemicelluloses are readily fermented by anaerobic bacteria for ethanol production. Apple, pear and cherry waste have also been utilized for

Plant name	Extract	Microorganisms
Citrus grandis (Rutaceae)	Hexane, ethyl acetate, butanol, methanol, benzene: acetone	Bacillus subtilis, Bacillus cereus, Staphylococcus aureus, Escherichia coli, Salmonella enteritidis
<i>Citrus reticulata</i> Blanco (Rutaceae)	Oil	Alternaria alternata, Rhizoctonia solani, Curvularia lunata, Fusarium oxysporum, Helminthosporium oryzae
Vitis vinifera (Vitaceae)	80% ethanol	Staphylococcus aureus, Bacillus cereus, Escherichia coli, Salmonella infantis, Campylobacter coli
<i>Citrus reticulate</i> Blanco (Rutaceae)	Flavonoid extract	Escherichia coli, Staphylococcus aureus, Staphylococcus epidermidis, Enterococcus faecalis, Salmonella typhimurium, Enterobacter cloacae
<i>Citrus acida Roxb</i> . (Rutaceae)	Oil	Bacillus subtilis, Bacillus cereus, Staphylococcus aureus, Escherichia coli, Enterobacter aerogenes, Salmonella typhimurium, Aspergillus ficuum, Aspergillus niger, Aspergillus fumigatus, Aspergillus flavus, Fusarium saloni, Fusarium oxysporum, Pencillium digitatum,Candida utilis
Ficus carica L. (Moraceae)	Aqueous	Bacillus cereus, Staphylococcus epidermidis, Staphylococcus aureus, Escherichia coli, Pseudomonas fluorescens
<i>Citrus bergamia</i> Risso (Rutaceae)	Ethanolic fraction	Escherichia coli, Pseudomonas putida, Salmonella enterica, Listeria innocua, Bacillus subtilis, Staphylococcus aureus, Lactobacillus lactis, Sacharomyces cerevisiae
Nephelium lappaceum L. (Sapindaceae)	Ether, methanol, aqueous	Escherichia coli, Klebsiella pneumoniae, Pseudomonas aeruginosa, Salmonella typhi, Vibrio cholerae, Enterococcus faecalis, Staphylococcus aureus, Staphylococcus epidermidis
Musa sapientum (Musaceae)	Chloroform, ethyl acetate, aqueous	Staphylococcus aureus, Bacillus subtilis, Bacillus cereus, Salmonella enteritidis, Escherichia coli
<i>Trapa natans</i> L. (Trapaceae)	Petroleum ether, 1,4-dioxan, chloroform, acetone, dimethylformamide, ethanol, aqueous	Bacillus cereus, Micrococcus flavus, Staphylococcus aureus, Alcaligenes faecalis, Klebsiella aerogenes, Klebsiella pneumoniae, Proteus mirabilis, Proteus morganii, Pseudomonas putida, Pseudomonas testosteroni, Candida albicans, Candida albicans, Cryptococcus luteolus, Trichosporon beigelii, Aspergillus candidus, Aspergillus flavus

Table 10: Antimicrobial activity of some plant peels against some microorganisms causing infectious diseases

Source: S. Chanda, Baravalia Y, Kaneria M.

the production of ethanol (Badger and Brodwer, 1989). Orange peels after enzymatic hydrolysis and fermentation by using *Saccharomyces cerevisiae* was suitable for ethanol production (Grohmann *et al.* 1994). The pineapple juice is fermented into alcohol for use in automobiles.

Many agricultural raw materials rich in fermentable carbohydrates have been tested worldwide for bioconversion from sugar to ethanol, but the cost of carbohydrate raw materials has become a limiting factor for large scale production by the industries employing fermentation processes. Since the price of feedstock contributes more than 55% to the production cost, inexpensive feedstocks such as lignocellulosic biomass and agri-food wastes, are being considered to make bioethanol competitive in the open market (Arrianitiyannis, 2008).

These fruit processing wastes can be used as potential feedstock for bioethanol production and this could also be an attractive alternate for disposal of the polluting residues (Beerh *et al.* 1976). Few research articles deal with different practical applications of these fruit wastes (Bhalerao *et al.* 1989), and production of alcohol. Laboratory experiments were conducted to evaluate the chemical composition of fruit wastes (pulp and peels) of Banana and Mango

Class/components	Source	Potential benefit
	Carotenoids	
Beta-carotene Lutein, Zeaxanthin	Various fruits Citrus	Neutralizes free radicals which may damage cells; bolsters cellular ntioxidant defences.
		May contribute to the maintenance of healthy vision.
	Flavonoids	
Anthocyanidins	Berries, cherries, red grapes	Bolster cellular antioxidant defences; may contribute to the maintenance of brain function
Flavanols - catechins, epicatechins, procyanidins	Apples, grapes	May contribute to the maintenance of heart health
Flavanones	Citrus foods	Neutralize free radicals which may damage cells; bolster cellular antioxidant defences
Flavonols	Apples	Neutralize free radicals which may damage cells; bolster cellular antioxidant defences
Proanthocyanidins	Cranberries, apples, strawberries, grapes, wine, peanuts, cinnamon	May contribute to the maintenance of urinary tract health and heart health

**Table 11:** Examples of functional food components

in order to explore their potential application in bio-ethanol production. The dilute acid  $(H_2SO_4)$ pretreatment (DAP) followed by enzymatic hydrolysis showed maximum reducing sugar yield of 64.27% in the mixed fruit pulps, followed by the banana fruit pulp (57.58%). The banana fruit peels also yielded a maximum reducing sugar content of 36.67% where as the lowest of 31.29% was observed in mango fruit peels. The fermentation of the DAP hydrolysate of mixed fruit pulps showed maximum ethanol production of 35.86% corresponding to a fermentation efficiency of 70.31% at 48 hr of incubation. Similarly, the hydrolysates obtained from the dilute  $H_2SO_4$  pre-treated banana fruit peels yielded a maximum of 13.84% ethanol with a fermentation efficiency of 27.13% at 42 h of incubation. The study by Arumugam and Manikandan revealed that the fermentation of hydrolysates obtained from the dilute acid pretreatment followed by enzymatic saccharification of mixed fruit pulps (banana and mango) and the banana fruit peels were found to be the best for higher ethanol production at optimized conditions.

## Animal feed

Solid waste from fruit processing plant is valuable

feed source for the animal which is rich in many nutrients as compared to other wastes. Byproduct feeds are classified as energy feed and protein feed (Bath, 1981). Ruminants are capable of fermenting fibrous material such as cellulose to various metabolic compounds. This ability makes it possible for ruminants to utilize fibres that are of little value to humans. The ruminants convert this waste into milk and meat which are valuable human foods (Huber., 1981).

The pomace left in juice plants of apple, grapes and cranberries etc can be used as animal feed. Fermented potato waste has been successfully tried as an animal feed. When sweet potato waste was fermented with fungi, their protein content increased upto 31.6%. Fresh or dried apple pomace can be used as an animal feed (Hang and Walters, 1989). Milching cows have been fed with apple pomace in combination with other fodders (Shah and Masoodi, 1984). Apple pomace after fermentation with different yeasts and drying becomes enriched with proteins, vitamins, minerals and fats, and it can be used for feeding animals (Joshi et al. 1999). When apple pomace is subjected to SSF with Candida utilis there was 2.5 fold increases in protein content 3.4 fold increase in niacin, 2.0 fold increase in pantothenic acid and

Sample	Fruit Parts	Reducing sugar content (% w/w)		Maximum content (%		Fermentation - efficiency	Ethanol Productivity	
		LHW + ES	a DAP + ESb	LHW + ESa	DAP + ESb	(%)b	(% w/w h-1)b	
Banana	Pulp	53.93cea	57.58ceab	21.36bac	28.45cae	55.78	0.593	
	Peel	22.56dfb	36.67a	8.66edf	13.84dfb	27.13	0.330	
Mango	Pulp	13.84dfb	55.18ceab	19.62bac	26.50caeb	52.00	0.552	
	Peel	20.48dfb	31.29b	7.82edf	9.68dfb	18.96	18.96	
Mixed fruit	Pulp	56.38cea	64.27ceadf	28.72adb	35.86caed	70.33	0.747	
	Peel	25.57dfb	33.90b	8.32edf	11.94dfb	23.40	0.284	
LSD (p<0.05)		0.0208*	0.0376*	0.0224*	0.0137*			

 Table 12: Effect of pretreatment and enzymatic hydrolysis on reducing sugar yield (% w/w) and ethanol\production (% w/w) in the fruit samples

All data are the mean of three replicates. Mean value followed by different letters in the same column differs significantly; Results obtained by Liquid hot water pretreatment followed by enzymatic saccharification; Results obtained by Dilute acid pretreatment followed by enzymatic saccharification.

Source: R. Arumugam and M. Manikandan.

1.5 fold increase in thiamin (Joshi & Sandhu, 1996). Co-culture of apple pomace with Candida utilis and Aspergillus niger results in protein enrichment (Bhalla and Joshi, 1994). An increase in true protein from 3.4 to 7.5% took place when apple pomace was fermented with Kloeckera apiculata and Candida utilis (Rahmat et al. 1995). Furthermore, protein obtained was rich in limiting amino acid lysine. Waste from wineries, breweries and distilleries after fermentation can also be used for feeding livestock. Animal feed can also be obtained from grape pomace and wine lees after growing microbes on them. It was reported that dry brewer's grains after addition of molasses become a very good cattle feed. Apple pomace after fermentation with Torula utilis, Candida utilis, Saccharomyces cerevisiae, Schizoh, pombe and Kloeckera spp was fed to the broilers. The fermented apple pomace when mixed with standard broiler feed in the ratio of 1:1, was acceptable to broilers with no adverse effect on body weight gain and various biochemical parameters. The results indicated that formulation of the feed could make apple pomace as one of the constituents of the broiler feed (Joshi et al. 1999).

Tomato pulp and pomace from tomato processing waste have been converted into as animal feed. The

apricot cake which is left after extraction of oil is rich in protein and can be used as cattle feed. The press cake of grape is suitable for stock feed by mixing with bran or alfa-alfa meal to reduce the tannin and crude fibre content of mixture at the time of feeding. The pressed cake of pineapple can be utilized for the animal feed. The vines and pea hulls can be dehydrated and used as feed by blending it with suitable materials. The waste left after drying vegetables like potatoes, cabbage, cauliflower, turnips, carrots etc. can be used for making cattle feed.

The nutritive value of *Brassica* species is influenced by the high water content (i.e., 8.6% dry matter (DM) in cabbage and 10.1% DM in cauliflower (Gupta *et al.* 1993), which negatively affects intake. The DM, however, is rich in protein. For example cauliflower contains 20.8% crude protein (CP) (Gupta *et al.* 1993).

The effects of feeding *Brassica* vegetable market wastes on intake, body weight changes and pesticide/insecticide residues in products of goats were evaluated by feeding four diets with leaves either from cabbage (*Brassica oleracea var. capitata*), cauliflower (*Brassica oleracea var. botrytis*) or Chinese cabbage (*Brassica campestris* subsp. *pekinensis*) with 30% of Para grass. The control group was fed 100%

		Exp. 1,	diets	Exp. 2, diets					
	ChC + PG	-	CF + PG + SB	PG + SB	SE	C + 200 Con	PG + 100		SE
	+ SB	+ SB					Con		
Initial weight (kg)	9.5	9.2	9.3	9.6	0.2	13.3	12.6	13.3	0.81
Final weight (kg)	18.0 <sup>b</sup>	19.1 <sup>b</sup>	21.2ª	18.3 <sup>b</sup>	0.4	20.2	20.6	19.6	1.06
BWG (g/day)	62.8 <sup>c</sup>	73.4 <sup>b</sup>	87.5ª	64.0 <sup>c</sup>	2.7	76	88	70	5.6
FCR (kg DM/kg BWG)	4.5 <sup>c</sup>	4.5 <sup>c</sup>	6.0 <sup>b</sup>	6.7 <sup>a</sup>	0.3	6.5	7.6	6.6	0.4

Table 13: Effect of diets on daily live weight gain (LS-means and SE)

a, b, c Means within rows and experiment with different superscripts are significantly different (p<0.05); BWG: body weight gain; FCR: feed conversion ratio; CHc: Chinese cabbage Brassica oleracea var. capitata; C: cabbage Brassica oleracea var. botryti; CF: cauliflower Brassica campestris subsp. Pekinensis; PG: para grass; SB: soybean waste; Con: concentrate.

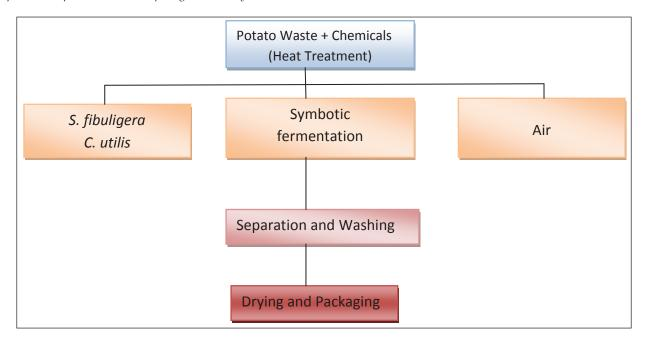


Fig. 6: Utilization of the potato waste for the symba yeast production

Para grass. All diets contained soybean waste as a supplement and the experiment lasted for 136 days. The goats were fed cabbage waste supplemented with 200 g or 100 g DM (dry matter) of concentrate. Para grass with 100 g DM concentrate supplementation was used as a control group. Due to low DM content (5.3 and 3.7%, respectively) feed intakes of cabbage and Chinese cabbage groups were lower than those of other groups in the experiment. The highest feed intake and body weight gain was obtained when the goats were fed cauliflower (529 g DM/day and 87.5 g/day, respectively). In Exp. 2 total intake of cabbage and concentrate was similar (484 g and 453

g DM/day) whether the goats were fed 100 or 200 g concentrate/day but lower than that of Para grass and concentrate probably due to the low DM content of the cabbage (5.9%). Crude protein intake (79 g to 86 g/day) and body weight gain (70 g to 88 g/day) was not significantly different between treatments. Adding concentrate consequently resulted in higher DM intake than in Exp. 1 but did not result in any higher growth rate. Weight of livers from goats fed cabbage was about 90 g higher than from goats fed Para grass but no pesticide/herbicide residues were found in meat or liver.

# CONCLUSION

Food processing industry including fruit and vegetable processing is the second largest generator of wastes into the environment only after the household sewage. The generation of biodegradable waste, increased linearly with the growth and development of food processing industry. A huge amount of waste in the form of liquid and solid is produced in the fruit and vegetable processing industries are valuable and biodegradable natural resources with large economic potential but causes pollution problem if not utilized or disposed off properly. The waste obtained from fruit processing industry is extremely diverse due to the use of wide variety of fruits and vegetables, the broad range of processes and the multiplicity of the product. Different fruits and vegetable possess various quantities of waste. Chemical composition of the wastes from fruits and vegetables revealed that it is a rich source of various nutrients. So, throwing the waste from food processing industries into the river is virtually throwing coins into the sea. Some of these fruit and vegetable wastes are a rich source of vital constituents like carbohydrates, proteins, fats, minerals, fibers etc. The Biological Oxygen Demand (BOD), Chemical Oxygen Demand (COD) and pH of some of the fruit and vegetables wastes ranged from 78-65,000 (mg/L), 43-41,000 (mg/L) and 3.1-11.9, respectively. A number of value added products such as essential oils, starch, pectin, dietary fibers, acids, wine, ethanol, vinegar, microbial pigments, flavours and gums, enzymes, single cell proteins, amino acids, vitamins, organic compounds, colours and animal feed can be made out of the waste from processing industries. Waste product which is thrown into the environment has a very good antimicrobial and antioxidant potentiality. These are novel, natural and economic sources of antimicrobics and antioxidants, which can be used in the prevention of diseases caused by pathogenic microbes. These all benefits will open up as a scope for future utilization of the waste for therapeutic purpose. However, lack of pilot testing of the developed technologies, negative attitude of the industrialists and perhaps, less helping hand from the government sector have led to

virtually no adoption of the technologies developed for the waste utilization. The future should be the utilization of the waste for recovery of various byproducts which should be stabilized and economic in processing. Encouragement of the food industries in the form of some incentives and concession at global level should be done for setting up waste utilization plants. Nevertheless, when industrialists will come to know about the economic potential of such units, they will themselves come forward. In future, there is a need of an integrated approach comprising stripping-off the useful recoverable products followed by waste treatment technology. A number of techniques (genetic engineering reverse osmosis, enzyme technology etc.) can be used to improve the production of useful products from wastes. Transfer of technology from the research institutes to user industry is almost negligible and need to be taken up as future area of effective action. Lastly, all these are being subjected to increased scrutiny by environmental regulations often with valid reasons. Decision making in residues disposal source reduction is undoubtedly the best path to follow in directing future policy.

## REFERENCES

- Anonymous. 1977. Olive canner fined for pits: making boilers fuel. Conner Paclur, 1977.
- Anonymous. 1979. Trivalley fries boiler with peach pits. Processed Prepared Foods, 33.
- Aref, H.L., Salah, K.B.H., Chaumont, J.P., Fekih, A.W., Aouni, M. and Said, K. 2010. *In vitro* antimicrobial activity of four Ficus carica latex fractions against resistant human pathogens. *Pakistan Journal of Pharmaceutical Sciences*, 23: 53-58.
- Arrianitiyannis, I.S., Ladas, O. and Mavromatis, A. 2006. Wine waste treatment methodology. *Int. J. Food Sci. Technol.*, 41(10): 1117-1151.
- Arrianitiyannis, I.S. 2008. Waste management for food industries. Elsevier, Amsterdam, The Netherlands.
- Arumugam, R. and Manikandan, M. 2011. Fermentation of Pretreated Hydrolyzates of Banana and Mango Fruit Wastes for Ethanol Production. *Asian J. Exp. Biol. Sci.*, 2(2): 246-256.
- Badger, P.C. and Brodwer, D.J. 1989. Ethanol production from food processing waste. *Hort. Sci.*, **24**(2): 227.

- Bahar, S. and Azueze, J.T. 1984. Studies on the growth of *Fusarium* sp on citrus waste for production of single cell protein. *J. Food Sci. Technol.*, **21**(2): 63.
- Bath, D.L. 1981. Feed by-products and their utilization by ruminants. *In:* Upgrading Residues and By Products for Animals. Thuber J (ed.) CRC Press, Inc. Boca Raton, F L.
- Beerh, O.P., Raghuramaiah, B. and Krishnamurthy, G.V. 1976. Utilization of mango waste peel as a source of pectin. J. Food Sci. Technol., 13(2): 96.
- Bendini, A., Cerretani, L., Pizzolante, L., Toschi, T.G., Guzzo, F., Ceoldo, S., Marconi, A.M., Andreetta, F., Levi, M. 2006. *Eur. Food Res. Tech.*, 223: 102–109.
- Bhalerao, S.D., Mulsmuky, G.V., Anthanthakishna, S.M. and Potty, V.H. 1989. Effluent management in food industry. *Indian Food Packer*, 43(2): 5.
- Bhalla, T.C. and Joshi, M.C. 1994. Protein enrichment of apple pomace by co-culture of cellulolytic moulds and yeasts. *Worlds J. Microbiol. Biotechnol.*, **10**(1): 116.
- Bhushan, S. and. Joshi, V.K 2007. Apple pomace utilization for the production of baker's yeast: Performance in preparation of bakery products. *Proc. Nat. Acad. Sci. India*, 77(B) III: 303-312.
- Bhushan, S. and Joshi, V.K. 2006. Baker's yeast production under fed batch culture from apple pomace. J. Sci. Ind. Res., pp. 72-76.
- Boucque, C.V. and L.O. Fiems. 1988. Vegetable by-products of agro-industrial origin. *Livestock Production Science*, **19**: 97-135.
- Boushy A.R. El and Poe A.F.B. van der. 2001. Formulating feed from waste and by-products. *World Poultry Elsevier*, **17**(9): 34-37.
- Campo, ID., Alegria, I., Zazpe, M., Echeverria, M. and Echeverria, I. 2006. Diluted acid hydrolysis pretreatment of agri-food wastes for bioethanol production. *Indust. Crops and Prod.*, **42**: 214 221.
- Chaliha, B.P., Barua, A.D., Gohain, A. and Siddapa, G.S. 1963. Assam lemon as a source of pectin. Part I. Effect of method of extraction, drying and storage of peels and pomace on the recovery and quality of pectin. *Indian Food Packer*, **17**(3): 8.
- Chanda, S., Baravalia, Y., Kaneria, M. and Rakholiya, K. Fruit and vegetable peels- trong natural source of antimicrobics.
- Cohn, R. and Cohn, L. 2001. By-products of fruit processing. *In:* Fruit Processing: Nutrition Products and Quality Management. Arthey D & Ashurt PR (eds). Aspean Publication, Maryland, pp. 225-245.
- Costa, E.S., Hiruma-Lima, C.A., Lima, E.O., Sucupira, G.C., Bertolin, A.O., Lolis, S.F., Andrade, F.D.P., Vilegas, W. and Souza-Brito, A.R.M. 2008. Antimicrobial activity of some medicinal plants of the Cerrado, Brazil. *Phytotherapy Research*, 22: 705-707.

- Das, N.B. and Banerjee, R.M. 1952. Utilization of mango seed kernel as source of starch. *Science Culture*, **17**: 33.
- Devarajan, A., Joshi, V.K., Gupta, K. Chander Shekhar and Lal, B.B. 2002. Evaluation of apple pomace based reconstituted feed in rats after solid state fermentation and ethanol recovery. *Brazilian Archievs of Biology Technology*, **47**(1): 93-106.
- Devender, Attri and Joshi, V.K. 2005. Optimization of Apple Pomace Based Medium and Fermentation Conditions for Pigment Production by *Chromobacter* species. J. Food Sci. Technol., 43(5): 515-520.
- Devender, Attri and Joshi, V.K. 2005. Optimization of apple pomace based medium and fermentation conditions for pigment production by *Micrococcus* species *J. Sci. Ind. Res.*, 64: 598-601.
- Directorate of Marketing and Inspection. 1958. Ministry of food and agriculture report.. Govt. of India, Nagpur.
- Eliot, D.C., Baker, E.G., Butner, R.S. and Seebok Ir, L.J. 1993. Bench scale reactor tests of low temperature, catalytic gasification of wet industrial wastes. Transaction of the ASMME. J. Solar Energy Engg., **115**: 53.
- Essien, J.P., Akpan, E.J. and Essien, E.P. 2005. Studies on mould growth and biomass production using waste banana peel. *Bioresource Technol.*, **96**: 1451 1456.
- FAO 2003. (Food and Agricultural Organization of the Unites Nations). FAOSTAT statistics data base, Agriculture, Rome, Italy.
- Flickiger, M.C. and Tsao, G.T. 1978. Ann. Rep. Ferment Process, 2: 23.
- Fluit, A.C., Visser, M.R. and Schmitz, F.J. 2001. Molecular detection of antimicrobial resistance. *Clinical Microbiology Reviews*, 14: 836-871.
- Gera, I.B. and Kramer, A. 1969. The utilization of food industries westes *In:* Advances in Food Research, Chichester CO, Mark EM & Stewart GF (eds.), Academic Press, New York, London, pp. 28.
- Ghanem, K.M. 1992. Single cell protein production from beet pulp by mixed cultures. *Microbiologia*, **8**(1): 39.
- Girujie, O., Popav, S. and Gacesa, S. 1992. Microbiologia, 29: 41.
- Gray, S.T. 2006. Food waste management and value added products. J. Food Sci., 69(3): 102-104.
- Gray, W.D. and Abou-el-Seound, M.O. 1966. Fungal protein for food and feed IV whole sugar beets on beet pulp as a substrate. *Econ. Bot.*, **20**: 372.
- Grohmann, K., Baldwin, E.A. and Buslig, B.S. 1994. Production of ethanol form enzymatic hydrolysed orange peel by the yeast *Saccharomyces cerevisiae*. *Appl. Biochem. Biotechnol.*, 45/46: 315.
- Gross, J. 1977. *In:* Citrus Science and Technology Vol. 2. Negy S, Show PE & Veldhuis MK (eds.) AVI Pub. Westport CT, pp. 302.

- Guneseelan, N.V. 2004. Biochemical methane potential of fruits and vegetables solid waste feedstocks. *Biomass and Bioenergy*, 26: 389-399.
- Gupta, K. and Joshi, V.K. 2000. Fermentative Utilization of Food Processing Waste. *In:* Post-harvest Technology of Fruits and Vegetables. L.R. Verma, and Joshi, eds, pp. 1171-1193. The Indus Publ. New Delhi.
- Gupta, K. and Joshi, V.K. 2000. Fermentative utilization of waste from food processing industry. *In:* Post-harvest Technology of Fruits and Vegetables: Handling Processing Fermentation and Waste Management, Vol. 2. Verma LR & Joshi VK (eds). Indus Pub Co, New Delhi, pp. 1171-1193.
- Gupta, R., Chauhau, T.R. and Lall, D. 1993. Nutritional protential of vegetable waste products for ruminants. *Biores. Technol.*, **44**: 263-265.
- Hakkinen, S., Heinonen, M., Karenlampi, S., Mykkanen, H., Ruuskanen, J. and Torronen, R. 1999. Screening of selected flavonoids and phenolic acids in 19 berries. *Food Research International*, **32**(5): 345-353.
- Hammer, M.J. and Hammer, M.J.J. 2004. Water and Waste Technology. Pearson Educational International. 5<sup>th</sup> Edition, New Jersey, pp. 388-437.
- Hammond, J.B., Egg, R., Diggins, D. and Coble, C.G. 1996. Alcohol from bananas. *Bioresource Technol.*, **56**: 125 130.
- Hang, Y.D., Splittstoesser, O.F., Woodams, E.E. and Scherman, R.M. 1977. Citric acid fermentation of brewery waste. J. Food Sci., 42: 383.
- Hang, Y.D., Splittstoesser, O.F. and Woodams, E.E. 1975. Utilization of brewery spent grain liquor by *Aspergillus niger. Appl. Microbiol.*, 30: 879.
- Hang, Y.D. 1988. Improvement of nutritional value of apple pomace by fermentation. *Nutr. Rep. Int.*, **38**(1): 207.
- Hang, Y.D. and Walters, R.H. 1989. Treatment and utilization of apple processing wastes. *In:* Processed Apple Products, Downing DL (ed.) AVI Van Nostand Reinhold, New York. pp. 365.
- Hang, Y.D. and Woodams, E.E. 1977. Baked beans waste: potential substrate for producing amylase. *Appl. Environ. Microbiol.*, 33: 1293.
- Hang, Y.O., Spliltstoesser, O.F. and Landschoot, R.L. 1972. Sauerkraut waste: A favorable medium for cultivating yeasts. *Appl. Microbiol.*, 24: 1007.
- Harrison, R.M. 2001. Pollution causes, effect and controls. Royal Society of Chemistry UK.
- Hills, D.J. and Roberts, D.W. 1982. Conversion of tomato peel and honeydew solid waste into methane gas. *Transaction of the ASAE.*, 25(30): 820.
- Huber, J.T. 1981. Upgrading residues and by products for animals. CRC Press Inc. Boca Raton F L.

- Iacopini, P., Baldi, M., Storchi, P. and Sebastiani, L. 2008. J. Food Compos. Anal., 21: 589–598.
- Imire, F.K.E. and Vlitos, A.J. 1975. *In:* Single cell protein II, Tannenbaum SR & Wang D (eds.) MIT Press, Cambridge, pp. 223.
- Jacob, R., Hasegawa, S. and Manners, G. 2000. *Perishables Handling Quarterly*, **102**: 6-8.
- Jayaprakasha, G.K., Selvi, T. and Sakariah, K.K. 2003. Antibacterial and antioxidant activities of grape (*Vitis vinifera*) seed extracts. *Food Research International*, 36: 117-122.
- Johar, D.S., Krishnamurthy, G.V. and Bhatia, B.S. 1960. Utilization of apple pomace. *Food Sci.*, 9: 82.
- Joshi, C. and Joshi, V.K. 1990. Food processing management technology: Need for integrated approach. *Indian Food Packer*, 44(5): 56.
- Joshi, V.K., Attri, D., Bala, A. and Bhushan, S. 2003. Microbial pigments. Ind. J. Biotechnol., 2: 362.
- Joshi, V.K., Dev Raj and Joshi, Chetan. 2011. Utilization of wastes from food fermentation industry. *In:* Food Processing Wastes Management. New India Publishing Agency, Pitam Pura, New Delhi, pp. 295-356.
- Joshi, V.K., Devranjan, A. and Sharma, Nivedita. 2013. Solid state fermentation of apple pomace: the effect of sequential interactive co-culture system on solid state fermentation behavior and physic-chemical characteristics. *Journal of Hill Research*, **26**(1&2): 43-55.
- Joshi, V.K., Gupta, K., Devarajan, A., Lal, B.B. and Arya, S.P. 1999. Production and evaluation of fermented apple pomace feed in broiler *J. Food Sci. Technol.*, 37(6): 609-612.
- Joshi, V.K., Gupta, K., Devrajan, A., Lal, B.B. and Arya, S.P. 2000. Production and evaluation of fermented apple pomace in the feed of broilers. *J. Food Sci. Technol.*, 37(6): 609.
- Joshi, V.K., Kaushal, N.K. and Thakur, N.S. 1996. Apple pomace sauce: Development and quality of fresh and stored products. *J. Food Sci. Technol.*, **33**(5): 414-417.
- Joshi, V.K., Kumar, A. and Kumar, V. 2012. Antimicrobial, antioxidant and phyto-chemicals from fruit and vegetable wastes: A review. *International Journal of Food and Fermentation Technology*, **2**(2): 123-126.
- Joshi, V.K., Pandey, A. and Sandhu, D.K. 1999. Food Factory Waste Management Technology. *In:* Biotechnology: Food Fermentation, Vol. II. Joshi VK & Pandey A (eds.) pp. 1291-1348. Educational Publishers and Distributors, New Delhi.
- Joshi, V.K., Parmar, Mukesh and Rana, Neerja. 2006. Pectin esterase production from apple pomace in solid state and submerged fermentations. *Food Technology Biotechnology*, 44(2): 253-256.
- Joshi, V.K., Rana Neerja and Devi Mutum. Preema 2009. Technology for utilization of apple pomace: A waste from

apple juice processing industry. *Indian Food Industry*, **28**(4): 1-10.

- Joshi, V.K., Walia, Abhishek and Rana S. Neerja. 2011. Production of Bioethanol from Food Industry Waste: Microbiology, Biochemistry and Technology. *In:* "Bioenergy production from Waste. Eds. C. Bhasker, Springer, Berlin, pp. 251-302.
- Joshi, V.K. 2002. Food Processing Waste Management oppurtunities and challenges. *In:* Biotechnology in Agriculture and Enviornment. J.K. Arora, S.S. Marwaha and R. Grover. (Eds.). Asia Tech Publishers and Distributors, New Delhi, pp. 129-148.
- Joshi, V.K. and Attri, D. 2005. Optimization of apple based medium and fermentation conditions for pigment production by *Rhodotorula* species. *Proc. Nat. Acad. Sci.* India, **76B**: 171.
- Joshi, V.K. and Attri, Devender. 2006. Solid State Fermentation of Apple Pomace for the Production of Value Added Products. *Natural Product Radiant*, **5**(4): 289-296.
- Joshi, V.K. and Bhutani, V.P. 1995. Peaches and nectarines. *In:* Handbook of fruit science and technology D.K. Salunkhe and S.S. Kadam. Marcel Dekker, New York, pp. 243.
- Joshi, V.K. and Dev, R. 2010. Biotechnology in waste management. *In:* Food Biotechnology: Principles and Practices. Joshi, V.K. and Singh, R.S. (Eds). IK International Publishing House. New Delhi, pp. 881-914.
- Joshi, V.K. and Devrajan, A. 2008. Recovery of ethanol from solid state fermented apple pomace and composition of left-over dried fermented apple pomace. *Natural Product Radiant*, 7(2): 127-132.
- Joshi, V.K. and Kaushal, N.K. 2001. Effect of apple pomace addition on the characteristics of apple pomace bread and leavening activity. *Natl. Acad. Sci. Letter*, **24**(1&2): 1-7.
- Joshi, V.K. and Lal, B.B. 1998. Food processing waste management : Opportunities and Challenges. Presented in: Biotechnology in Agriculture and Environment organised by PSCST, Chandigarh and DBT, New Delhi, pp. 31.
- Joshi, V.K. and Rana, N. 2008. Microbial technology for the production of value added products from apple pomace. *In:* Agriculturally Important Microorganisms Vol II. Khachatourians GG, Arora DK, Rajendra TP & Shrivastava AK (eds), Academic Worlds International, pp. 271.
- Joshi, V.K. and Sandhu, D.K. 1996. Effect on type of alcohols in the distillates from the solid state fermentation of apple pomace by different yeasts *Natl. Acad. Sci. Letters*, **49**(11 & 12): 219-224.
- Joshi, V.K. and Sandhu, D.K. 1996. Preparation and evaluation of animal feed using solid state fermentation of apple pomace. *Bioresource Technol.*, **56**: 251-255.
- Joshi, V.K. and Sandhu, D.K. 1996. Preparation and evaluation of animal feed using solid state fermentation of apple pomace. *Bioresource Technol.*, **56**: 251.

- Joshi, V.K. and Sharma, J.K. 1989. Preliminary studies on utilization of waste from wine fermentation as a pollen substitute for Honey bees.
- Joshi, V.K. and Sharma, S.K. 2011. Food Processing Industrial Wastes: Present Scenario. *In:* Food Processing Wastes Management. New India Publishing Agency, Pitam Pura, New Delhi, pp. 1-31.
- Joshi, V.K. Shashi Bhushan, Attri Devender and Kaushal B.B.L. 2005. Utilization of apple pomace in comparison to molasses and Jaggery under fed -Batch cultivation for the production of Baker's yeast. J.S. Chauhan, S.D. Sharma, R.C. Sharma, A.S.Rehalia and K. Kumar (Eds) Acta Horticulture, II, 479-484.
- Joshi, V.K and Bhushan, S. 2003. Apple pomace utilisation for the production of Bakers Yeast: Effect of different substrate concentrations and growth stimulators . *Indian J. Biotechnol.*, 2: 220-226.
- Joshi V.K. and Devender, A. 2006. Optimization of apple pomace based medium and fermentation conditions for pigment production by *Rhodotorula* species. *Proceedings of National Academy of Sciences* 76, B.171-176.
- Joshi V.K. and Sharma, S.K. 2011. Food Processing Wastes Management. New India Publishing Agency, Pitam Pura, New Delhi, pp. 472.
- Joshi VK. 2019. Is Waste from Food Processing Industrial Meant for Throwing in Environment only: The Case of Apple Pomace. Nov. Tech. Nutri. Food Sci., 3(2).
- Kahlon, S.S. and Arora, M. 1986. Utilization of potato peels by fungi for protein production. J. Food Sci. Technol., 23(5): 264.
- Kaneria, M., Baravalia, Y., Vaghasiya, Y. and Chanda, S. 2009. Determination of antibacterial and antioxidant potential of some medicinal plants from Saurashtra region, India. *Indian Journal of Pharmaceutical Sciences*, **71**: 406-412.
- Kanna, J., Ben-Shelam, V. and River, O. 1984. Proceeding of international federation of fruit juice producers, 18: 219.
- Kaushal, N.K. and Joshi, V.K. 1995. Preparation and evaluation of apple pomace cookies. *Indian Food Packer*, **49**(5): 17-24.
- Kaushal, NK., Joshi, V.K. and Vaidya, D. 2001. Effect of stages of apple pomace collection and treatment on physicochemical and sensory qualities of pomace toffees. *Indian Food Packer*, pp. 64-69.
- Kjeldsen, P., Bariaz, M.A., Rooker, A.P., Baun, A., Lendin, A. and Chistensen, T.H. 2002. *Crit. Rev. Env. Sci. Tech.*, **32**: 297-336.
- Knol, W., Vander Most, M.D. and De Waart, J. 1978. Biogas production by anaerobic digestion of fruit and vegetables wastes. J. Food Sci. Agric., 29: 822.
- Lilly, V.G., Wilson, H.A. and Leach. 1958. J. Appl. Microbiol., 6: 105.
- Long, S.K. and Patrick, R. 1961. Production of 2,3 butylene glycol from citrus waste. *Appl. Microbiol.*, **9**: 244.

- Maini, S.B. and Sethi, V. 2000. Utilization of fruits and vegetable processing waste *In:* Post-harvest Technology of Fruits and Vegetables: handling processing fermentation and waste management. Verma LR & Joshi VK (eds) Indus. Publishing Co., New Delhi Vol. 2, pp. 1006.
- Mani Lal, V.B., Naryanan, C.S. and Balagopalan, C. 1991. Cassava starch effluent treatment with concomitant SCP production. *World J. Microbiol. Biotechnol.*, 7(2): 185.
- Marwaha, S.S. and Arora, J.K. 1999. Production of gum amino acid and vitamins. *In:* Biotechnology: Food Fermentation. Vol-II. Joshi VK & Pandey A (eds.) . Educational Publisher and Distributors, New Delhi, pp. 1231.
- Masuda. 1964. Studies on fermentative processing of apple fruit. Fermentation of milled apple pulps in cider making. *J. Ferment Technol.*, **42**: 379.
- Mazza, G. and Miniati, E. 1993. Anthocynanins in fruits, vegetable and grains. CRC Press, Boca Raton FL.
- Miyake, Y., Yamamoto, K., Morimitsu, Y. and Osawa, T. 1997. J. Agric. Food Chem., **45**: 4619–4623.
- Morris, C.E. 1985. Apple and pear fiber. Food Engg., 72.
- Nair, P.M. 1994. Biotechnology and Hi-technology in food production processing and preservation industry and export opportunities. *Indian Food Ind.*, **13**(1): 18.
- Nand, K. 1994. Biogas from food wastes. *Indian Food Industry*, **13**(3): 22.
- Nicolini, L.V., Nolstein, V.J. and Cirilli, C.S. 1987. Solid state fermentation of orange peel grape stalks by *Pleutrotus osteatus*, *Agroybe aegerita* and *Armillariella mellea*. *Appl. Microbial Biotechnol.*, **26**: 25.
- Nigam, P. 1990. Investigation of some factors important for solid state fermentation of sugar cane baggasse for animal feed production. *Enzyme Microb. Technol.*, **12**: 808.
- Nigam, P. and Singh, D. 1996. Processing of agriculture waste in solid state fermentation for microbial protein production. *J. Sci. Ind. Res.* 55- special issue. Publication of Information Directorate, New Delhi.
- Onwuka, C.F.I., Adetiloye, P.O. and Afolami, C.A. 1997. Use of household wastes and crop residues in small ruminant feeding in Nigeria. *Small Ruminant Research*, **24**: 233 237.
- Palaniswamy, K.P., Muthukrishnan, C.R. and Shanamugavellu K.G. 1974. Physico-chemical characteristics of some varieties of mango. *Indian Food Packer*, 28(5): 12.
- Prasad, K.N., Xie, H., Hao, J., Yang, B., Qiu, S., Wei, X., Chen, F. and Jiang, Y. 2010. Antioxidant and anticancer activities of 8 – hydroxypsoralen isolated from wampee [*Clausena lansium* (Lour.) Skeels] peel. *Food Chemistry*, **118**: 62-66.
- Pruthi, J.S., Mookerji, K.K. and Lal, G. 1960. A study of factors affecting the recovery and quality of pectin from guava. *Indian Food Packer*, **14**(7): 7.

- Rabe, T. and Van Staden, J. 1997. Antibacterial activity of South African plants used for medicinal purposes. *Journal* of Ethanopharmacology, 56: 81-87.
- Rahmat, H., Hodge, R.A., Manderson, G.J. and Yu, P.L. 1995. Solid substrate fermentation of *Kloekera apiculata* and *Candida uitilis* on apple pomace to produce on improved state feed. *World J. Microbiol. Biotechnol.*, **11**(2): 168.
- Rajaei, A., Barzegar, M., Mobarez, A.M., Sahari, M.A. and Esfahani, Z.H. 2010. Antioxidant, antimicrobial and antimutagenicity activities of pistachio (*Pistachia vera*) green hull extract. *Food Chemistry and Toxicology*, 48: 107-112.
- Rauha, J.P., Remes, S., Heinonen, M., Hopia, A., Kahkonen, M., Kujala, T., Pihlaja, K., Vuorela, H. and Vuorela, P. 2000. Antimicrobial effects of Finnish plants extracts containing flavonoids and other phenolic compounds. *International Journal of Food Microbiology*, 56(1): 3-12.
- Sakellaris, G., Nikolaropoulos, A.S. and Evangelopoulos, A.E. 1988. Polygalacturonase biosynthesis by *Lactobacillus plantarum* effect of cultural conditions on enzyme production, J. Appl. Bacteriol., 65: 397–404.
- Sandhu, D.K. and Joshi, V.K. 1996. Development of apple pomace medium optimiz-ation of conditions for pigment production by *Rhodotorula*. *Adv. Food Res.*, **19**(1/2): 31-34.
- Sandhu, D.K. and Joshi, V.K. 1996. Development of apple pomace medium optimization of condition of pigment production by *Rhodotorula*. *Adv. Food Res.*, **19**(1/2): 31.
- Schroeder, J.W. 1999. By-products and regionally available alternative feedstuffs for dairy cattle. North Dakota State University. NDSU Extension Service. http://www.ext. nodak. edu/extpubs/ansci/dairy/as1180w.html.
- Shah, G.H. and Masoodi, F.A. 1984. Studies on utilization of wastes from apple processing plants. *Indian Food Packer*, 48(50): 47.
- Shukla, J.P. and Dutta, S.M. 1967. Production of fungal protein form waste molasses. *Indian J. Technol.*, 5: 27.
- Simons, G., Johannis, M. and Miller, W. 1994. Institution issues facing California biomass energy industry and role a collaborative. Bio-energy 94, Proceedings of sixth National Bio-energy Conference. Reno/ sparks, NV, pp. 547.
- Singh, R.P., Murthy, K.N.C. and Jayaprakasha, G.K. 2002. Studies on the antioxidant activity of pomegranate (*Punica granatum*) peel and seed extracts using *in vitro* models. *Journal of Agricultural and Food Chemistry*, **50**: 81-86.
- Skogman, H. 1976. Production of symba-yeast from potato waste: *In:* Food From Waste, Birch GG, Parkar KJ & Worgan JT (eds.) Applied Science Pub., London.
- Souquet, J.M., Cheynier, V., Brossaud, F. and Moutounet, M. 1996. *Phytochemistry*, **43**: 509–512.
- Srirangrajan, A.N. and Shrikhande, A.J. 1977. Characterization of mango peels pectin. *J. Food Sci.*, **42**: 279.

- Srivas, S.L. and Pruthi, J.S. 1976. Studies on the quantitative estimation of chemical components of cashew apple, citrus and other fruit pectin. *J. Inst. Chemists* (India), **48**: 95.
- Subramanyam, V., Lal, G., Bhetil, G.S., Jain, N.L., Bains, G.S., Srinath, K.V., Anandaswamy, B., Krishna, B.H. and Lakshmi Narayanan, S.K. 1957. Studies on banana pseudostem starch. Production yield, physio-chemical properties and uses. J. Sci. Food Agric., 8: 253.
- Sundsfjord, A., Simonsen, G.S., Haldorsen, B.C., Haaheim, H., Hjelmevoll, S.O., Littauer, P. and Dahl, K.H. 2004. Genetic methods for detection of antimicrobial resistance. *Acta Pathologica, Microbiologica et Immunologica Scandinavica*, **112**: 815-837.
- Tannenbaum, S.R. and Wang, D.I.C. 1975. Single cell protein vol.-II. MIT press, Cambridge, Mass.
- Ting, S.V. and Herdrickson, R. 1969. Food Technology, 23(7): 947.
- Torres, J.L. and Bobet, R.J. 2001. Agr. Food Chem., 49: 4627-4634.
- Trehan, K. 1990. Energy from microbial and other sources. *In:* Biotechnology. Wiley Eastern, New Delhi, pp. 286.
- Van Den Broeck, I., Ludikhuyze, L.R., Weemaes, C.A., Van Loey, A.M. and Hendrickx, M.E. 1999. Thermal inactivation kinetics of pectin esterase extracted from oranges, *J. Food Process Preserv.*, 23: 391–406.

- Verma, L.R. and Joshi, V.K (Eds). 2000. Post-harvest Technology of Fruits and Vegetables. 1 & 2: 1242. The Indus Publ, New Delhi.
- Walter, R.H., Rao, M.A., Sharman, R.M. and Cooley, H.J. 1985. Edible fibers from apple pomace. *J. Food Sci.*, **56**: 747-749.
- Whiting, K.J. 2001. Proceeding of the 3<sup>rd</sup> International symposium on waste treatment technologies, Brussels. Institution of chemical engineers publication, Rugby 1, 13.
- William, P.T. 2005. Water treatment and disposal. John Wally (eds.) Greet Britain, pp. 9.
- Wright, J. 1995. *In:* food flavouring. Ashurst PR (ed). Black A & P, Elasgow, Scotland, pp. 24.
- Wyman, Ch.E. 2001. Twenty years of trials, tribulations, and research progress in bioethanol technology. *Appl. Biochem. Biotech.*, **91**: 521.
- Zhang, P., Whistler, R.L., BeMiller, J.N. and Hamaker, B.R. 2005. Banana starch: Production, physicochemical properties, and digestibility a review. *Carbohydrate Polymers*, **59**: 443 458.